

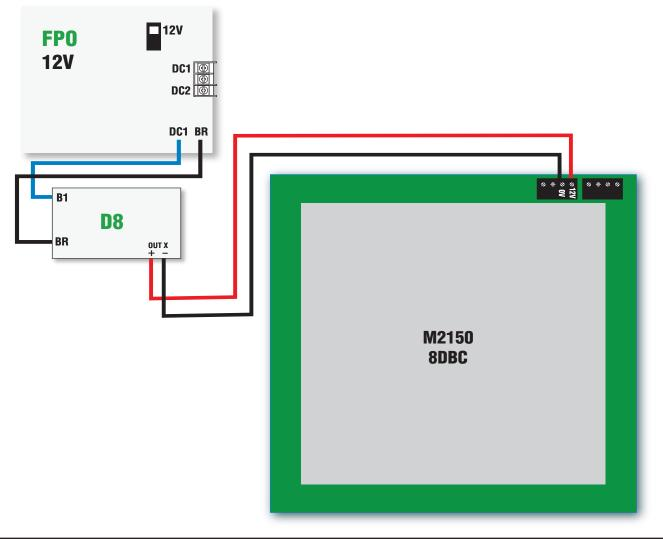
OVERVIEW

The LifeSafety Power ACLASS line of Unified Power Systems was designed as an all in one solution, providing power to AMAG controllers, locks, and auxilliary devices while also providing predrilled mounting holes for mounting the controllers within the same enclosure, simplifying and streamlining the installation. This application note will cover the basic wiring required between the power system and the AMAG M2150 Series Controllers and assumes a basic working knowledge of LifeSafety Power equipment and AMAG control panels. The included illustrations show an 8DBC board - consult the AMAG instruction manual for the M2150 board being used for terminal locations.

CONTROLLER POWER

The M2150 boards require a 12VDC source for power - connection to 24VDC will cause immediate damage. Because of this, most AMAG power systems will need to be dual voltage (utilizing either two FPO power supplies or an FPO with a B100) to allow for 12V system power and 24V locking devices.

Power for the M2150 controller boards should ideally be taken from an available D8 output, or if necessary directly off the 12V FPO or B100 main output terminals.



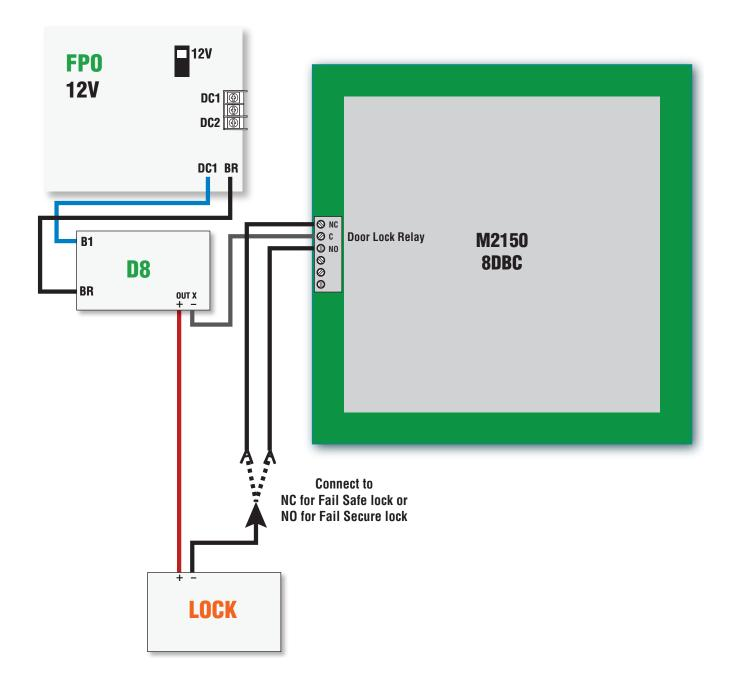
LOCK POWER

The M2150 controllers provide dry relay outputs for controlling locks. To provide power to the locks a D8, F8, C8, or M8 may be used as shown below.

Locks Powered by a D8 Module

For the lowest-cost solution, the output relays of the M2150 modules may be used to directly control the locks, using a D8 for power. If 24V locks are being used, a separate 24V FPO power supply is required.

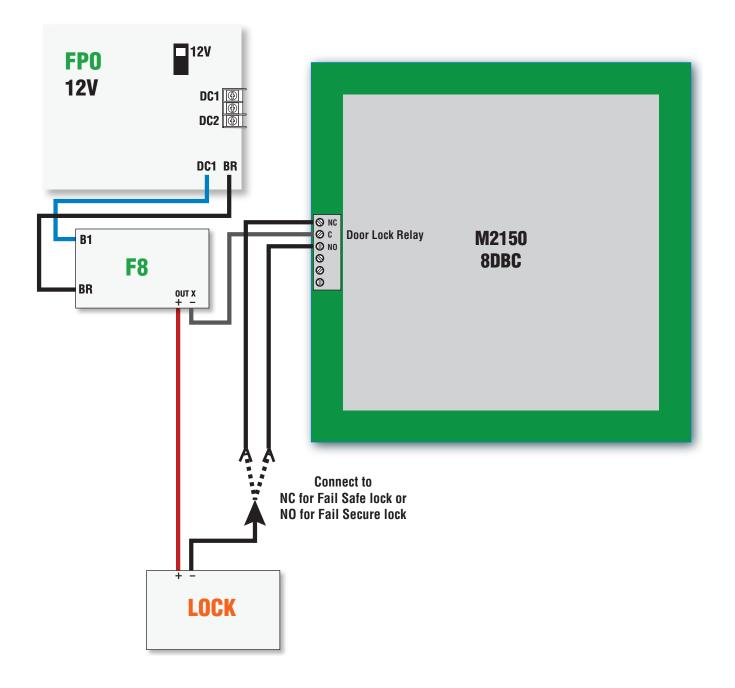
In single-voltage systems, each D8 output may be selected for constant, or FAI controlled voltage. In dual-voltage systems, each D8 output may be selected for 12V or 24V.



Locks Powered by a F8 Module

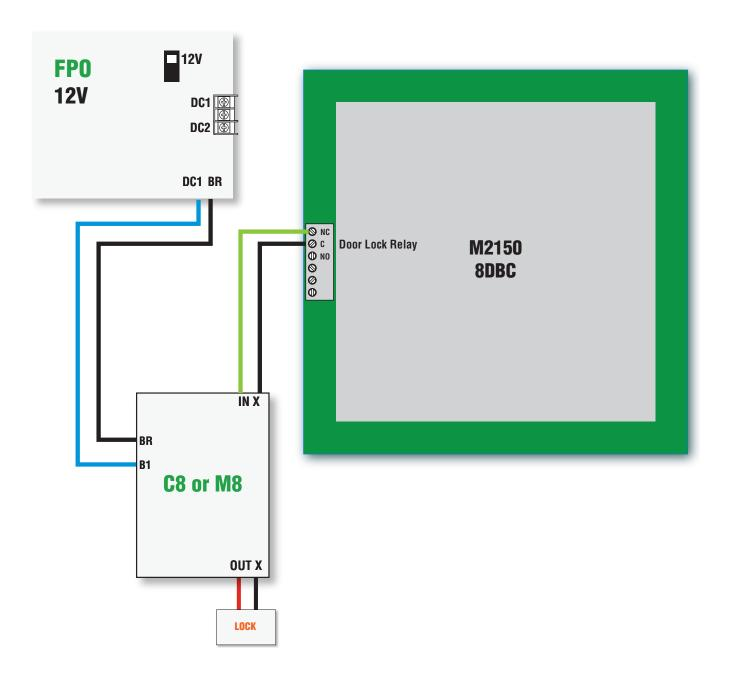
If FAI control of the locks is desired in a dual voltage system, an F8 module may be used.

Each output of the F8 may be selected for constant output, or FAI controlled output at either 12V or 24V (when used with a dual voltage system).



Locks Powered By An M8 or C8

The C4, C8, or M8 board acts as a "buffer" between the AMAG output relays and the high current locks. In this scenario, the AMAG controller only switches the low-current input of the C4/C8/M8, while the high current switching is handled by the C4/C8/M8, prolonging the life of the relays in the AMAG controller. The M8 provides network monitoring and control of each individual output, while the C4 and C8 are lower cost without the monitoring. Wiring of each of these boards is the same.

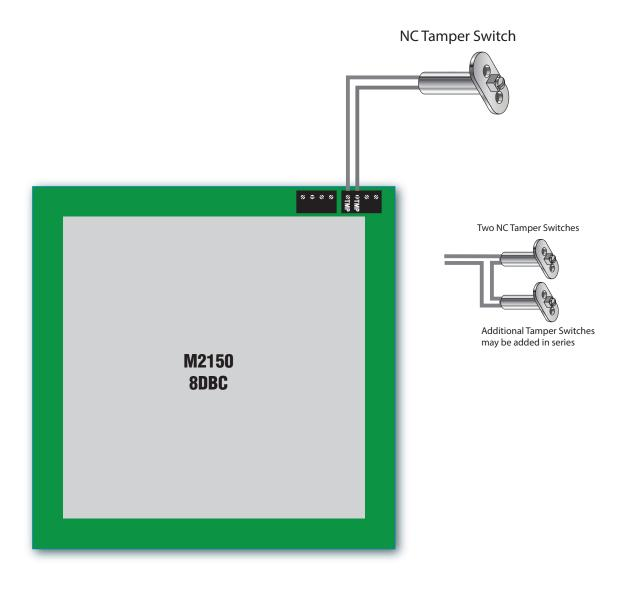


MISCELLANEOUS

There are some miscellaneous items which may be wired between the FPO power system and the M2150 modules.

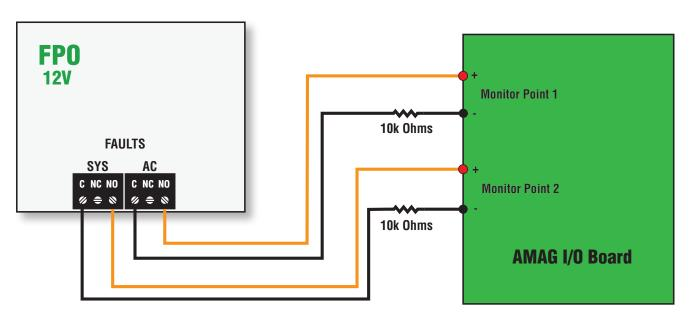
Tamper Switch Wiring

The normally closed (NC) tamper switch on the FPO power supply's enclosure may be monitored by the AMAG system as shown below. If there are multiple NC tamper switches to be monitored, they should be wired in series as shown.



FPO Fault Relay Wiring

The AC and System Fault relays on the FPO power supplies may be monitored by the AMAG system. In a system with two FPO power supplies, only one set of relays needs to be monitored, since the FlexIO cable ties the system faults between the two FPO power supplies together. Follow the instructions in the AMAG manual for setting up the I/O Board monitoring points for trouble supervision.



Note: FPO Fault relays are labeled in the unpowered (fault) condition

LifeSafety Power 10027 S. 51st Street, Suite 102 Phoenix, AZ 85044 USA Tel 888-577-2898 info1@lifesafetypower.com Important: All information, including illustrations, is believed to be reliable. Users, however, should independently evaluate the suitability of each product for their particular application. LifeSafety Power makes no warranties as to the accuracy or completeness of the information, and disclaims any liability regarding its use. LifeSafety Power's only obligations are those in the LifeSafety Power Standard Terms and Conditions of Sale for this product, and in no case will LifeSafety Power or its distributors be liable for any incidental, indirect, or consequential damages arising from the sale, resale, use, or misuse of the product. Specifications are subject to change without notice. In addition, LifeSafety Power reserves the right to make changes—without notification to Buyer—to processing or materials that do not affect compliance with any applicable specification.