









LifeSafety Power, Inc. | PH 888.577.2898 | TechSupport@LifeSafetyPower.com

Description

The LifeSafety Power NPM line of PoE MidSpan Injectors are available at 15.5W (IEEE 802.3af) and 30W (IEEE 802.3at).

The NPM MidSpan Injectors provides PoE compliant power to PoE compatible devices such as IP cameras, IR illuminators, access control panels and readers, or to non-PoE devices using a PoE Extractor such as the NetPower NPE130.

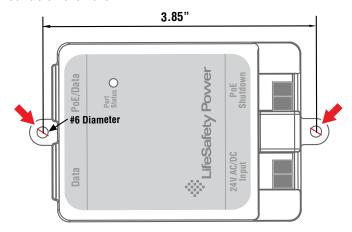
Regulatory Information

The equipment discussed within this manual has been tested to the following standards:

- UL294b
- UL/CUL 60950-1
- CSA C22.2 No. 205-M1983

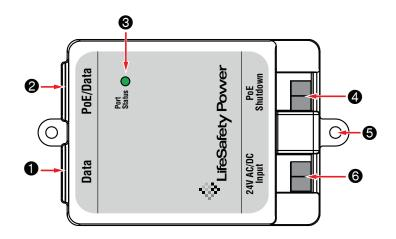
Mounting the NPM Series Module

The NetPower NPM Midspan Injectors mount using two screws in the mounting tabs. The NPM is also available in a DIN Rail mountable version. The unit must be mounted in a secure, indoor, dry location to a suitable surface, using suitable hardware.



Specifications		
	NPM115	NPM130
Input Voltage	24VAC or 24VDC ±15%	24VAC or 24VDC ±15%
Input Current	1.4A Max. AC or DC	2.6A Max. AC or DC
Output Power	15.4W (IEEE802.3af)	30W (IEEE802.3at)
Output Voltage	50VDC	50VDC
Output Current	300mA	600mA
Shutdown Terminals	5-24VDC @ 10mA Max.	5-24VDC @ 10mA Max.
Data Cable Length	328 ft (100 m) Max.	328 ft (100 m) Max.
Data Rate	10/100 Base-T	10/100/1000 Base-T
ESD Immunity	8kV	8kV
PoE Pin Assignment	Positive (VCC+): Pins 4, 5	Positive (VCC+): Pins 4, 5
	Negative (VCC-): Pins 7, 8	Negative (VCC-): Pins 7, 8
	Data: Pins 1, 2, 3, 6	Data: Pins 1, 2, 3, 4, 5, 6, 7
Operating Ambient Temperature	0 to 49°C, Indoor Dry Locations	0 to 49°C, Indoor Dry Locations
Storage Temperature	−20 to +70°C	-20 to +70°C
Operating Humidity	5 to 95% (Non-Condensing)	5 to 95% (Non-Condensing)
Size	4.20" L x 2.50" W x 1.20" D (107mm L x 64mm W x 31mm D)	4.20" L x 2.50" W x 1.20" D (107mm L x 64mm W x 31mm D)
Weight	0.25 lb (0.11 kG)	0.30 lb (0.14 kG)

NPM115/130 - Module Overview



Data

This is the non-PoE input from the network switch. This connector is an RJ45 jack and accepts a CAT-5 cable.

2 PoE/Data

This is the PoE output to the camera or other device to be powered. See the Specifications section for ratings. This connector is an RJ45 jack and accepts a CAT-5 cable.

Port Status (Green)

This LED shows the status of the NetPower MidSpan Injector. See the appropriate status chart for more information.

A PoE Shutdown

This input will shut down the PoE output of the NetPower MidSpan Injector. This can be useful for rebooting devices

that have become non-responsive. These terminal strips accept wire sizes from AWG14 - AWG22. To shut down the PoE Output, apply any DC voltage within the ratings shown under "Shutdown Terminals" in the Specifications section of this manual.

6 Mounting Tab

The mounting tab centers are spaced 3.85" on center. Refer to the mounting guide (page 1) for mounting details.

6 24VAC or 24VDC Input

This is the power supply input for the NetPower MidSpan Injector. These terminal strips accept wire sizes from AWG14 - AWG22. See the Specifications section for more information. When using DC voltage, the voltage may be connected in either polarity.

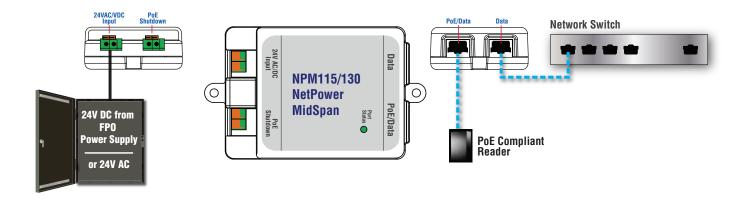
NPM115 / 130 - Status LED

NPM115 Port Status	LED State	Flash Pattern
No Primary Power to Unit	OFF	LED OFF
No Connection on PoE/Data Port	OFF	LED OFF
Operation Normal	ON	LED ON
Improper Load Device	1 Flash	
Improper Load Device	2 Flashes	
Port Overload Fault	5 Flashes	****

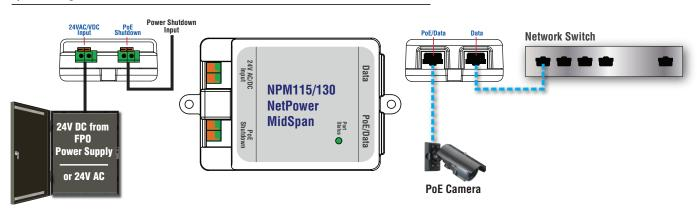
NPM130 Port Status	LED State	Flash Pattern
No Primary Power to Unit	OFF	LED OFF
No Connection on PoE/Data Port	OFF	LED OFF
Operation Normal	ON	LED ON
Improper Load Device	5 Flashes	****
Port Overload Fault	2 Flashes	

Example Wiring - Block Diagrams

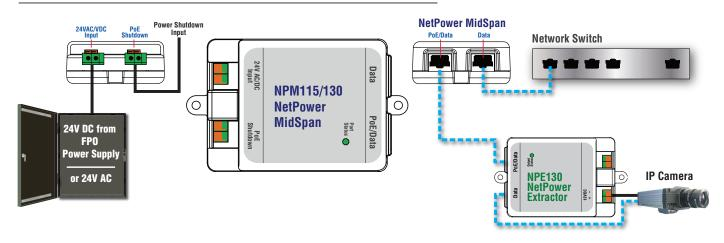
a) Powering a PoE Reader



b) Powering a PoE Camera

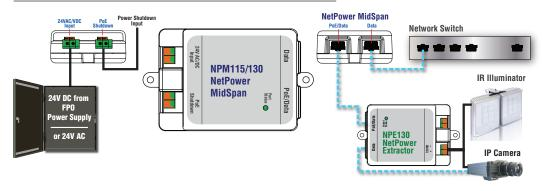


c) Power & Data for a non-PoE IP Camera

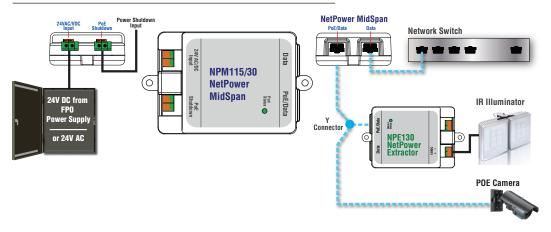


Example Wiring - Block Diagrams (continued)

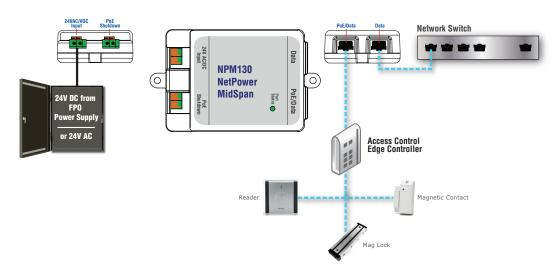
d) Power & Data for a non-PoE IP Camera and Illuminator



e) Power & Data for PoE Camera and non-PoE IR Illuminator



f) Powering a PoE Access Controller with NPM130



P03-028 Rev A06 07/19

© 2019 LifeSafety Power, Inc. All rights reserved

LifeSafety Power Inc. 899 E Park Avenue Libertyville, IL 60048 USA

www.lifesafetypower.com Tel (888) 577-2898 info1@lifesafetypower.com LifeSafety Power, FlexPower, NetLink, GreenSmart, FlexConnect, PowerCom, Reliability+, SureCharge, TruWatt, and VSelect are trademarks or registered trademarks of LifeSafety Power Inc. or its affiliates.

Important: All information, including illustrations, is believed to be reliable. Users, however, should independently evaluate the suitability of each product for their particular application. LifeSafety Power makes no warranties as to the accuracy or completeness of the information, and disclaims any liability regarding its use. LifeSafety Power's only obligations are those in the LifeSafety Power Standard Terms and Conditions of Sale for this product, and in no case will LifeSafety Power or its distributors be liable for any incidental, indirect, or consequential damages arising from the sale, resale, use, or misuse of the product. Specifications are subject to change without notice. In addition, LifeSafety Power reserves the right to make changes—without notification to Buyer—to processing or materials that do not affect compliance with any applicable specification.